

Institute of Economic Research Working Papers

No. 22/2015

Energy security of Ukraine in the context of its sustainable development

Inna Semenenko

The paper submitted to

VIIIth INTERNATIONAL CONFERENCE ON APPLIED ECONOMICS

CONTEMPORARY ISSUES IN ECONOMY

under the title

MARKET OR GOVERNMENT?

Institute of Economic Research and Polish Economic Society Branch in Toruń

18-19 June 18-19, 2015, Toruń, Poland

Toruń, Poland 2015

© Copyright: Creative Commons Attribution 3.0 License

Inna Semenenko

isemenenko@ukr.net Volodymyr Dahl East Ukrainian National University Prospect Radianskiy 59-A, Severodonetsk, Luhansk region, 93400, Ukraine

Energy security of Ukraine in the context of its sustainable development

JEL Classification: F5, O20, Q01, Q4, Q5

Keywords: energy security; fuel and energy resources; sustainable development; energy efficiency; energy consumption.

Abstract: Energy security is an important issue for Ukraine's sustainable development. The main goal of the article is to show the state of energy security of Ukraine, analyze its tendencies and challenges, reveal the impact of energy security on sustainable development of a country. The state of the energy security of Ukraine was analyzed with the help of data collection, processing and analysis. Data was taken from State Statistics Service of Ukraine, Ministry of Energetics and Coal Industry of Ukraine, other sources, and analyzed with the help of tools of statistics and economic analysis.

Ukraine, being a developing country and experiencing war, political and economic crisis, struggles for energy security support. The present state of energy availability and consumption in the country influences its sustainable development and political stability, and is a significant restraint in country's survival. Despite the fact, that Ukraine has enough resources' deposits to provide itself with energy, it provides less than 50% of own demands and is dependent on Russia's resources.

Production of energy in Ukraine is decreasing, but energy consumption remains high. Ukrainian industries are energywasteful and energy inefficient; the country has the leading positions in energy intensity of GDP. The article shows relation of energy sources and energy security of Ukraine to sustainable development, reveals dependency of Ukrainian energy security and indicates its main threats and ways out.

Introduction

Energy security is an important issue in development of every country and is an important constituent of a country's overall security. Energy resources of a country represent all its various resources, which are available for industrial and household usage. Energy security and energy usage trends define the technological development of a country, influence its overall performance and reveal the level of its sustainable development. Ukraine, being a developing country and experiencing war and subsequent political and economic crisis at the moment, struggles for energy security support. The present state of energy availability and consumption in the country influences its sustainable development within the limits of all three constituents: economic, ecological and social. Besides, the political stability of the country's substantially depends on energy security as well. Thus, the problem of energy security in Ukraine may become a significant restraint in country's survival and development. Therefore, the main goal of the research is to show the state of energy security of Ukraine, analyze its tendencies and challenges, reveal the impact of energy security on sustainable development of a country.

Methodology of the research

The state of the energy security of Ukraine was analyzed with the help of data collection, processing and analysis. Data was taken from State Statistics Service of Ukraine, Ministry of Energetics and Coal Industry of Ukraine, reports and researches of other governmental and local departments and NGOs, and analyzed with the help of tools of statistics and economic analysis.

Ukraine is a country, which has deposits of all kinds of fuel and energy resources (natural gas, oil, coal, beat, uranium and others). However, present resources' reserves and the amount of their extraction are not enough for provision of Ukraine with the necessary amount of the fuel and energy, and thus do not guarantee the level of country's energy security (State Geological and Mineral Resources of Ukraine, n.d.).

Ukraine provides only about 47% of its demands with own fuel and energy resources (State Geological and Mineral Resources of Ukraine, n.d.). The main resources, extracted by Ukraine, are coal and peat, natural gas, crude oil, uranium (State Geological and Mineral Resources of Ukraine, n.d.; State Statistics Service of Ukraine 2013 *Fuel and Energy Resources of Ukraine. Statistical Publication*) (table 1 and 2).

Table 1. Fuel and energy resources of Ukraine

Table 1. Fuel and energy resources of Oktaine									
Resource	Deposits	Proved (Explored) deposits	Extracted in 2012	Energy production in 2012, TOE	Imported in 2012	Imported in 2012, TOE			
Coal and peak	bln tonnes of coal; 1.853 bln tones of peak	48% (coal) 36% (peak)	85.946 mln tonnes (coal) 5 mln tonnes (peak)	40 256 (coal)	-	9 926			
Natural gas	7 254.3 bln m ³	37%	20.185 mln tonnes	15 403	32.939 mln tonnes	26 590			
Crude oil	1.643 bln tonnes	39%	3.29 mln tonnes (with gas condensate)	3 414	1.5 mln tonnes	1 625 (crude oil) 8 270 (oil products)			
Uranium	105 000 tons U	Less than 50%	960 tons U	23 653	n/d	n/d			

Note: TOE - tonne of oil equivalent; n/d - no data available

Source: created by author, using data in (State Geological and Mineral Resources of Ukraine, n.d.; State Statistics Service of Ukraine 2013 Fuel and Energy Resources of Ukraine; World Nuclear Association, 2015, Nuclear Power in Ukraine; State Statistics Service of Ukraine, 2013, Energetychnyi balans; Vydobutok vugillya v Ukrayini nyni vedetsya v 160 shahtah. Infografika 2013; Website on Nuclear and Radiation Safety and Non-Proliferation, n.d.; Ukrayina rozpochala promyslovyi vydobutok uranu, 2011; Torf, n.d.; Ministry of Energetics and Coal Industry of Ukraine, 2015; Prognoznyye zapasy uglya v Ukraine — 117,5 mlrd. tonn, razvedannyye — 56,7 mlrd. tonn, 2005; Oblasna programa rozvytku torfyanoyi galuzi "Torf Kyyivshchyny" na 2012-2015 roky. Proekt 2011)

Table 2. Dynamics of extraction, import, consumption and transit of energy resources

	Extraction (Production)			Import			Consumption			Transit		
Resource	2014	2013	2012	2014	2013	2012	2014	2013	2012	2014	2013	2012
Electrical energy, mln kilowatt per hour	181 945	193 564	198 119	n/d	n/d	n/d	134 653	147 264	150 720	n/d	n/d	n/d
Coal, thousand tonnes	64 995	83 698	85 946	n/d	n/d	n/d	31 562	37 642	61 207	n/d	n/d	n/d
Natural gas, mln cubic meters	20 170	20 998	20 185	19 466	27 974	32 939	42 465	50 358	54 775	62 197	86 126	84 261
Oil, thousand tonnes	2 729	3 051	3 290	305	659	1 505	n/d	n/d	n/d	15 013	15 577	14 557
Oil products (petroleum, diesel fuel, masut), thousand tonnes	1 533	2 514	3 709	n/d	n/d	n/d	8 561	10 124	10 526	n/d	n/d	n/d
	Relation of 2014 to 2013, %	Relation of 2013 to 2012, %	Relation of 2014 to 2012, %	Relation of 2014 to 2013, %	Relation of 2013 to 2012, %	Relation of 2014 to 2012, %	Relation of 2014 to 2013, %	Relation of 2013 to 2012, %	Relation of 2014 to 2012, %	Relation of 2014 to 2013, %	Relation of 2013 to 2012, %	Relation of 2014 to 2012, %
Electrical energy	94%	98%	92%	n/d	n/d	n/d	91%	98%	89%	n/d	n/d	n/d
Coal	78%	97%	76%	n/d	n/d	n/d	84%	61%	52%	n/d	n/d	n/d
Natural gas	96%	104%	100%	70%	85%	59%	84%	92%	78%	72%	102%	74%
Oil	89%	93%	83%	46%	44%	20%	n/d	n/d	n/d	96%	107%	103%
Oil products (petroleum, diesel fuel, masut)	61%	68%	41%	n/d	n/d	n/d	85%	96%	81%	n/d	n/d	n/d

Note: n/d – no data available

Source: created by author, using data in (Ministry of Energetics and Coal Industry of Ukraine, 2015)

The structure of final consumption of energy resources in Ukraine is presented on figure 1.

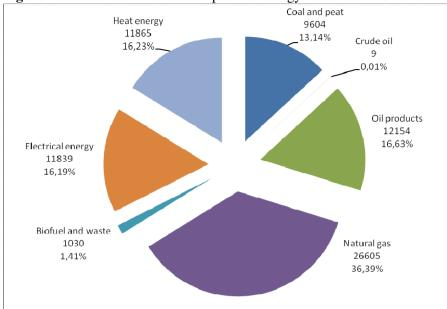


Figure 1. Structure of final consumption of energy resources in Ukraine

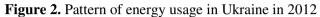
Note: the numbers, which represent consumption of resources, are measured in thousand TOE (tons of oil equivalent)

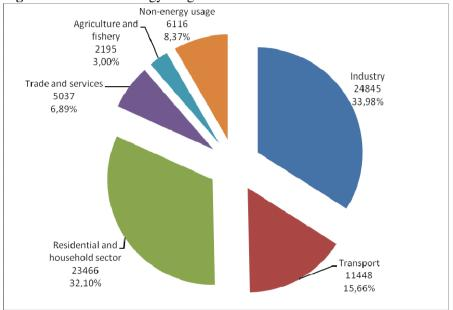
Source: created by author, using data in (State Statistics Service of Ukraine 2013 Fuel and Energy Resources of Ukraine)

Of all the consumed resources, natural gas has the leading position in final consumption (with share of 36.39%), while crude oil is the least used source of energy (with share of only 0.01%). Biofuel and waste remain not a popular energy source in Ukrainian consumption with a share of 1.41% in the total energy consumption. Oil products, coal and peat, heat energy and electrical energy have approximately the same shares, which vary from 13.14% to 16.63%. It is necessary to note, that atomic, hydro, wind and sun energy (which are listed as the sources, used in Ukraine, but are not represented on the graph at figure 1) are used mostly for production of heat energy and thus are not a source of energy for final consumption, but are resources for intermediate consumption.

Pattern of energy usage in 2012 (figure 2) shows that industry and residential and household sector consume the majority of energy resources (33.98% and 32.10% respectively). Agriculture, trade and services require minor energy costs. Transport consumed 15.66% of all energy resources

(74% of the "transport energy" was consumed by automobile transport). Trade and services required only 6.89% of all energy consumed in Ukraine. Share of agriculture and fishery was only 3%, among which almost all the energy was consumed by agriculture with the exception of 11 thousands TOE (which is only 0.5% of all the energy consumed by this sector). Nonenergy usage includes usage of energy resources mainly as raw materials. Its share in total consuming of energy resources was 8.37% in 2012 (State Statistics Service of Ukraine, 2013, *Energetychnyi balans*).





Note: the numbers, which represent consumption of resources, are measured in thousand TOE (tons of oil equivalent)

Source: created by author, using data in (State Statistics Service of Ukraine, 2013, Energetychnyi balans)

Coal is the main energy resource of Ukraine, which significantly supports its energy security. Deposits of coal in Ukraine amount 7.5% of world deposits, placing the country among the top 5 countries with the largest coal deposits (after China, the USA, India and Russian Federation) (SSIE "Geoinform Ukrainy", n.d.; State Geological and Mineral Resources of Ukraine, n.d.). The amount of coal, extracted annually in Ukraine, makes about 1.5% of world extraction. Luhansk and Donetsk regions produce 70% of Ukrainian total coal (43% and 27% respectively) (*Vydobutok vugillya v Ukrayini nyni vedetsya v 160 shahtah. Infografika*, 2013).

Production of coal in 2014 was 22% less than in 2013, and 24% less than in 2012. Such significant decrease can be explained by the antiterrorist operation, which started in 2014 in Luhansk and Donetsk regions of Ukraine and continues in 2015. Consumption of coal also decreased, however, the rate of such decrease differs from the rate of production decrease (16% less in 2014 compared to 2013).

Natural gas remains an important energy source in Ukraine. However, the country cannot provide itself with the necessary energy. Russia is the main importer of gas into Ukraine. In 2013 Russia provided 25.8 bln cubic meters of imported gas (or 92% of total imported gas) to Ukraine, which is nevertheless 15.1% less than in 2012 (*Ukraina v 2013 godu importirovala gaza na 12 mlrd doll*, 2014). In 2014 Ukraine reduced import of gas from Russia down to 14.5 bln cubic meters (which is 1.8 times less than in 2013), and increased import of gas from EU by 2.4 times (from 2.1 bln cubic meters to 5 bln cubic meters) (*Ukraina v 2014 godu pochti v dva raza sokratila import gaza iz Rossii i uvelichila iz ES*, 2015).

75.5% of total potential hydrocarbon (gas and oil) resources is deposited overland, while 24.5% is on shelf of the Black and the Azov Seas. Ukraine takes the third place in Europe (after Great Britain and Norway, excluding Russia) by oil deposits, however, oil extraction is much less than in specified countries and many other European and non-European countries (State Geological and Mineral Resources of Ukraine, n.d.).

Extraction of natural gas and oil also decreased in 2014. As some of the sources of these resources are on shelf of the Black and the Azov Seas, this was also influenced by annexation of Crimea by Russian Federation in 2014.

In 2014 the amount of consumed oil products was 5.6 times more than the amount of produced oil products. This relation increases with every year, despite the fact that Ukraine reduces the amount of consumed oil products annually: in 2014 the amount of consumed petroleum, diesel fuel and masut decreased by 15% compared to 2013, and by 19% compared to 2012. The amount of produced petroleum, diesel fuel and masut was reduced in 2014 by 39% compared to 2013, and by 59% compared to 2012.

Ukraine extracts about 500-800 tonnes of uranium annually, which provides only 30% of the country's atomic energy needs. The rest of required uranium is imported mainly from Russia (Website on Nuclear and Radiation Safety and Non-Proliferation, n.d.; Pavlenko, 2014). Ukraine has 4 nuclear plants with 15 power generating units in Zaporizhzhya, Mykolayiv, Khmelnitsky, and Rivne, which today work at full capacity to provide the country with the necessary energy (World Nuclear Association, 2015, *Nuclear Power in Ukraine*). Ukraine has 12 assured uranium

deposits, the resources of which can provide Ukrainian nuclear plants for 100 years. The biggest deposits are located in Kyrovograd region, which is in the centre of Ukraine (Website on Nuclear and Radiation Safety and Non-Proliferation, n.d.). However, there are problems of Ukrainian uranium ore enrichment, storing and processing of waste products, maintenance and replacement of nuclear equipment and its component parts.

According to Energy Balance of Ukraine in 2012 Ukraine also produced energy from alternative sources: wind and sun energy. The share of such energy sources in total energy resources is miserable – 53 thousand TOE compared to 122 488 thousand TOE (total produced energy) (or 0,043%). Production of energy from biofuel and waste products was 1565 thousand TOE in 2012 (or 1.28% from total produced energy) (State Statistics Service of Ukraine, 2013, Energetychnyi balans). State Agency on Energy Efficiency and Energy Saving of Ukraine says that "Ukraine has a considerable technically achievable potential to produce fuels from renewable energy sources and alternative fuels ... which is above 98.0 mln. tons per year" (State Agency on Energy Efficiency and Energy Saving of Ukraine, n.d., *Potential*). However, the total amount of energy, produced from sustainable sources in 2013, could substitute only 200.4 thousand tons of fuel, which proves significant underload of Ukraine's capacities. Still, the amount of sustainable energy, produced in 2013, was 1.5 times more than the same indicator in 2012 (1144.9 thousand Gcal in 2013 compared to 382.9 thousand Gcal in 2012.) (State Agency on Energy Efficiency and Energy Saving of Ukraine, n.d., Suchasnyy stan).

The dynamics of capacity and production of electrical energy from sustainable sources in Ukraine (table 3) shows, that these indicators grow significantly every year. The total capacity of sustainable energy sources increased in 2013 by 83% compared to 2012, and by 710% compared to 2010. The total production of electrical energy from sustainable sources increased in 2013 by 95% in relation to 2012, and by 529% in relation to 2010. These sources are registered sources, which are of state and private property and have the right to use "green" tariffs for consumption of sustainable energy.

Table 3. The dynamics of capacity and production of electrical energy from sustainable sources in Ukraine

Toma of an annu		Installed ca	pacity, MW		Production of electrical energy, mln kW-hour				
Type of energy	2013	2012	2011	2010	2013	2012	2011	2010	
Wind power engineering	334,083	193,835	146,415	76,575	636,473	257,501	89,037	49,171	
Solar power engineering	748,42	371,562	188,224	2,535	562,81	333,59	30,052	0,508	
Low hydropower engineering	75,312	73,453	70,816	62,526	285,986	171,943	203,41	192,515	
Biomass	17,2	6,2	4,2	4,2	32,446	17,662	9,603	0,002	
Biogas	6,538	n/d	n/d	n/d	5,012	n/d	n/d	n/d	
Total	1181,553	645,05	409,655	145,836	1522,727	780,696	332,102	242,196	
	Relation of 2013 to 2012, %	Relation of 2012 to 2011, %	Relation of 2011 to 2010,	Relation of 2013 to 2010, %	Relation of 2013 to 2012, %	Relation of 2012 to 2011, %	Relation of 2011 to 2010,	Relation of 2013 to 2010, %	
Wind power engineering	172%	132%	191%	436%	247%	289%	181%	1294%	
Solar power engineering	201%	197%	7425%	29523%	169%	1110%	5916%	110789%	
Low hydropower engineering	103%	104%	113%	120%	166%	85%	106%	149%	
Biomass	277%	148%	100%	410%	184%	184%	480150%	1622300%	
Biogas	n/d	n/d	n/d	n/d	n/d	n/d	n/d	n/d	
Total	183%	157%	281%	810%	195%	235%	137%	629%	

Source: created by author using data in (State Agency on Energy Efficiency and Energy Saving of Ukraine, n.d., Suchasnyy stan)

The increase of sustainable energy sources cannot acknowledge the strengthening of energy security of Ukraine, as, firstly, the share of sustainable energy sources in total amount of sources is very small, and secondly, some of the objects of sustainable energy sources are situated in Crimea (4 sun power stations and 1 wind power station, the delivery of energy from which was stopped in April 2014) and Luhansk region (1 wind power station), part of the territory of which is not under control by the Ukrainian government (State Agency on Energy Efficiency and Energy Saving of Ukraine, n.d., *Suchasnyy stan*).

Production of energy in Ukraine is decreasing against the increasing world energy production (*Global Energy Statistical Yearbook 2011*). However, energy consumption in Ukraine remains high.

Energy efficiency of Ukrainian industries is backward and outdated, compared to other European countries. For example, energy costs reach 10% of all costs in metallurgical industry, and 40-70% in chemical industry (depending on the type of products). Besides, partial work load of many industrious companies influence quantity of energy costs, as they often make manufacturing overhead costs (Sukov and Kabash, 2014).

Ukrainian industries are energywasteful. Despite the fact, that energy intensity decreased significantly in Ukraine for the past 10 years, the country still has the leading positions in energy intensity of GDP among the world countries (*Global Energy Statistical Yearbook 2011*; Sukov and Kabash, 2014). Primary energy use (kg of oil equivalent per capita) in Ukraine was 2,884 in 2010, and 2,766 in 2011.

Relation of energy sources and energy security of Ukraine to sustainable development

Energy security and development of energy sector in a country are directly connected to all constituents of its sustainable development: economic, ecological and social. Provision of access to energy sources, improvement of energy consumption, increase of sustainable energy sources are the goals of UN Initiative "Sustainable Energy for all", which are planned to be reached by 2030 (United Nations, n.d.).

Developed energy sector and, as a result, stable energy security attest development and stable work of industries in a country, provision with necessary energy resources industries and household sector, and thus influence economic development of a country.

Economic development of a country is connected with income of population, availability of goods and services, purchasing power. Stable supply of energy for needs of population reflects satisfaction of people's

basic needs and rights, standards of living, social and human development of country's population.

Development of energy sector in a country may lead to environmental problems, as energy factories and plants are real and potential sources of pollution. As an example, accident on Chernobyl atomic energy station in 1986 significantly influenced environment and people's health.

According to analyzed data (tables 1-3), Ukraine's energy sources cannot be considered sustainable, as extraction of resources and industries' performance are accompanied with ecological and social problems, power loss and resources waste.

Coal, being the most significant source for Ukrainian industries, is not a sustainable energy source. Coal mining is a source of the range of ecological problems in Ukraine, among which are the following: air pollution, change of geological, hydrological and hydrochemical state of the territories, on which the coal producers operate (Ogarenko, 2007). Earth surface slump, underflooding, change of mesophytic plant formations, mineralization of water-bearing stratum and soil take place in the areas, where coal mines are situated. These changes lead to consequent damage of buildings, constructions and communications, make soil and water unsuitable for industrious, agricultural and household usage, pollution of water and change of species. Operation of coal mines and spontaneous combustion of ore residues emit carbon and sulfur dioxide, hydrogen sulfide, nitric oxide into atmosphere. The operation of coal-mines leads to annual emission of 5.6 bln cubic meters of methane into atmosphere. The most polluted regions in Ukraine are Luhansk, Donetsk, Dnepropetrovsk. One spontaneous combustion of disposals can emit 150 tonnes of carbon dioxide, 1.5 tonnes of sulfur dioxide, 0.4 tonnes of hydrogen sulfide, 0.1 tonnes of nitric oxide for 1 day into atmosphere (Osnovni Problemy Rozvytku Vuhil'noyi Haluzi i Rehionu Donbasu, 2002).

Coal industry has the leading position in traumatism and mortality among other industries in Ukraine. Every mined ton of coal takes lives of 2 miners (for comparison 1.1 in Russia and 0.03 in the USA). Besides, there are a lot of illegal mines, which, first of all, lack safety engineering, secondly, illegally use labour force and underpay workers, thirdly, illegally extract natural resources of Ukraine (Makogon, 2008).

Extraction of gas and oil is also connected with environmental and economic problems. The environmental effects of gas and oil extraction deal with water and soil pollution. Examination of pollution processes showed that about 60% of groundwater pollution is related to accidents in waste water run and drain and well-drilling, and more than 30% of pollution is related to defects and breakage of subsurface equipment. Soil

and water pollution lead to health problems and increase governmental costs for relevant programs (*Ekolohichni Problemy Naftovydobuvnoyi Promyslovosti*, n.d.).

The possibility of shale gas extraction in Ukraine brought to heated discussions about the prospects and problems of using such resource. On the one hand, Ukraine has considerable shale gas storage, which can support the country's economic security and improve its independence from Russia. Besides, the source of gas will be closer to consumers than the imported gas, and thus will decrease the final costs for its transportation and usage. The exact amount of shale gas resources has not been defined yet: the range of possible values is between 1.2 and 7 trillion cubic meters. According to (Yakusheko and Yakovlev, n.d.) Ukraine takes the 4th place in Europe by available shale gas resources, being just after Poland, France and Norway. On the other hand, shale gas extraction requires advanced technologies installation, considerable investments, and has serious impact on state of environment. The main environmental consequences of shale gas development and extraction are increase of seismic activity risks, groundwater, water, soil and air pollution (Barannik, n.d.).

Some countries banned specific technologies of shale gas extraction on their territories because of possible negative environmental effects, which will affect people's health and lives (Bonine et al., 2013). However, large scale extraction of shale gas can totally change the energy map of the world. This change acquires political and economic shade, and may neglect the potential ecological problems, related to shale gas extraction (Yakusheko and Yakovlev, n.d.). Safety of technology for shale gas extraction is directly connected to its expenses. Thus, the extraction of shale gas in Ukraine should be carried out according to transparent principles and observance of all necessary safety measures.

Using atomic energy is always connected with risks for human lives and environment. One of the biggest environmental catastrophes in the whole world – the accident at Chernobyl atomic energy station – happened in Ukraine in 1986. The effects of the accident were enormous, as they irradiated thousands of people and contaminated the territories of Ukraine, Belarus, Russia, Scandinavia and parts of Europe (World Nuclear Association, 2014). The health effects were radiation sickness, rapid increase of cancer diseased (including thyroid cancer, leukaemia, etc.) among adults and children, cataracts, heart diseases, autoimmune thyroiditis and others (United Nations Scientific Committee on the Effects of Atomic Radiation, 2008).

Current environmental problems, which are related to using atomic energy, deal with nuclear waste processing. There are three types of waste,

produced by Ukrainian atomic stations: gas-aerosol, thin and hard. They are processed according to specific for each type technologies (Website on Nuclear and Radiation Safety and Non-Proliferation, n.d., *Povodzhennya*). Ukraine also has some repositories for storing radioactive waste and certain amount of waste is sent back to Russia for reprocessing (World Nuclear Association, 2015). Management of radioactive waste requires significant costs, and needs constant improvement and modernization.

Non-productive and productive loss of energy and water is another problem of both: sustainability of energy sector and energy security. The loss leads to unjustified increase of energy tariffs and additional costs of the government (*Tekhnichne pereosnashchennya...*, n.d.).

Thus development of energy sector and energy security of the country are directly connected with its sustainable development. The interconnection of the three constituents are evident. On the one hand, development of sustainable energy sources in Ukraine is one of the important factors of strengthening energy security of the country. On the other hand, strengthening energy security of Ukraine provides the ways of further sustainable development of the country, its economy and society. Besides, development of energy sector is connected with increase of resources extraction, risks of environmental pollution and human health.

Dependency of Ukrainian energy security, threats and ways out

Ukraine is not an energetically secure country. Despite the fact, that the country has all necessary resources for provision itself with necessary amount of energy, dependency of Ukrainian energy security on Russia remains significant. The reasons for energy insecurity are connected with the general problems of energy state in the country and its economic and political development.

The main threats for the energy security of Ukraine deal with external and internal factors. Internal factors are very close to the problems of other post-Soviet countries (Pluzhnik and Saprykina, 2013). External factors deal with the old energy connections, established when Ukraine was a part of the Soviet Union. Some of the threats are:

high depreciation and obsolescence of equipment and fixed capital stocks of power engineering objects. A lot of plants and factories still use old equipment or equipment, which is set up for processing only certain type of resources. Unsatisfactory state of equipment and other assets increases costs and energy intensity of fuel and energy resources (Kasich and Yakovenko, 2013);

energywasteful economics of Ukraine. Despite the fact, that energy intensity decreased significantly in Ukraine for the past 10 years, the country still has the leading positions in energy intensity of GDP among the world countries (*Global Energy Statistical Yearbook 2011*, Sukov and Kabash, 2014);

instable prices for imported gas and oil (*Transatlantic energy security and the Ukraine-crisis: A blessing in disguise?*, 2014);

absence of diversification of energy resources' import sources;

current events in Ukraine: annexation of Crimea and antiterrorist operation in the East of the country.

Crisis in Ukraine undermined its energy security. Significant energy resources are situated on the occupied territory, which is not currently under control of the Ukrainian government. The electric stations suffer of coal deficit, as the coal was supplied from coal-mines from Donetsk and Luhansk regions. Ukraine continues to deliver coal from the occupied territories, but the deliveries are not stable, and the amount of coal is less than required (*V Minenergo otchitalis o postavkah uglya iz DNR i LNR*, 2015). The coal deficit led to power cut-offs all over Ukraine and the necessity to import coal from other countries (*Zapasy uglya na ukrainskih TES umenshayutsya*, 2015). However, the coal, imported to Ukraine from South Africa according to the recent treaties, does not have the necessary characteristics and caused additional costs to Ukraine (*Ukraina neset ogromnyie ubyitki iz-za afrikanskogo uglya*, 2015).

Due to the current situation, Ukraine is also concerned about loss of potential gas deposits in Crimea and Donetsk region (shale gas deposits in Donetsk region, gas and oil deposits on Crimea peninsula) (*The energy dimensions of Russia's annexation of Crimea*, 2014; *Korysni kopalyny Ukrayiny*, n.d.).

The war conflict in Ukraine may lead to gas crisis not only in the country, but in Europe as well. According to NATO reviews (*Transatlantic energy security and the Ukraine-crisis: A blessing in disguise?*, 2014; *Russian-Ukrainian-EU gas conflict: who stands to lose most?*, 2014), Russian gas company Gazprom provided Ukraine with more than half of the gas it needed, and supplied more than 1/3 of EU imported gas. Half of the imported gas to EU is going through Ukraine, which can be threatened with the escalation of the conflict. Loss of control of certain areas by Ukraine creates possible risks to energy security of other European countries, as the gas pipelines pass through that territory (Carney, n.d.). Ukraine itself struggles with paying the increased prices for gas because of the economic crisis as a war's consequence.

The main document, which set the directions of energy sector development, is Energy Strategy of Ukraine on period till 2030. It was adopted by the Cabinet of Ministers of Ukraine in 2006 and was renewed several times later. In 2013 the new Energy Strategy of Ukraine on period till 2030 was adopted, which foresees satisfaction of energy needs of the country and strengthening its economic security taking into account environmental effects of energy sector operation. The document contains information on all energy resources, their extraction and usage, suggests

other documents and programs. The strategy itself did not take into account the possible crisis in 2014-2015, which is happening at the moment.

State Agency on Energy Efficiency and Energy Saving of Ukraine developed National Plan of Actions on Renewable Energy on period till 2020. The main goal of the Plan is to increase the renewable energy sources and make the share of renewable energy in total amount of consumed energy 11%. The renewable energy sources, stipulated in the Plan, are biomass, wind energy station, sun photoelectrostations, geothermal energy, hydroelectric power stations (State Agency on Energy Efficiency and Energy Saving of Ukraine, n.d.).

measures on energy saving, increase of energy efficiency, increase of sustainable energy sources' share in total amount of energy needed. Prognostic energy balance on 2030 expects increase of all resources extraction (coal, oil, gas, production of heat and water energy). The amount of sustainable energy is expected to increase by 80 times in 2030 compared to 2010 (Cabinet of Ministers of Ukraine, 2013). However, a lot of regulations of the Strategy have declarative nature and require adoption of

There are also other programs and plans, which deal with energy sector and security of Ukraine. They are adopted locally in the cities or by enterprises and organizations (*Stalyj energetychnyj rozvytok*, n.d., DTEK, 2012). The measures, which are foreseen by all the programs (governmental and local) for strengthening of energy security of Ukraine (Kasich and Yakovenko, 2013), are the following: switch to alternative energy sources and/or increase of their share in total sources of energy; modernization of gas, electrical and heat systems (which will decrease the amount of energy used); development of idle gas fields; breaking up the monopoly of gas market.

Conclusion

Energy security is an important issue for Ukraine's sustainable development. The main energy resources in Ukraine are: coal and peat, crude oil, oil products, natural gas, atomic energy, hydroenergy, wind and

sun energy, biofuel and waste, electrical energy, and heat energy. Ukraine's energy sources cannot be considered sustainable, as extraction of resources and industries' performance are accompanied with ecological and social problems, power loss and resources waste.

Despite the fact, that Ukraine has enough resources' deposits to provide itself with energy, the state of country's energy security is not satisfactory. Ukraine provides less than 50% of own demands and is dependent on Russia's resources. There are other threats to Ukrainian energy sector development, including current war situation and the need of restructuring.

The adopted Energy Strategy in Ukraine suggests the positive changes for Ukrainian energy sector, however, its realization is complicated with numerous external and internal factors. Structural reforms should be made in all directions of energy policy, which will help the country to resist the internal and external threats to its security. Any changes in the course of strengthening energy security of the country should be conformed to sustainable development concept regulations.

References

- Barannik V. (n.d.). "Vydobutok Slantsevoho Hazu v Ukrayini. Problemy ta Perspektyvy". Analitychna Zapyska. ["Extraction of Shale Gas in Ukraine. Problems and Prospects." Analytical Report]. National Institute for Strategic Studies. Retrieved from http://www.niss.gov.ua/articles/1304/
- Bonine, J., Kravchenko, O., Khomechko, G. (2013). Rozvidka ta Vydobutok Slantsevoho Hazu: Sotsial'ni ta Ekolohichni Vyklyky (Korotkyy Ohlyad). [Exploration and Extraction of Shale Gas: Social and Ecological Challenges (Brief Report)]. Lviv: International Charitable Organization "Ecology Law Human".
- Cabinet of Ministers of Ukraine. (2013). *Energetychna strategiya Ukrayiny na period do 2030 r. [Energy Strategy of Ukraine on period till 2030].* (n0002120-13). Retrieved from http://zakon4.rada.gov.ua/laws/show/n0002120-13
- Carney, S. (n.d.). Ukraine Rebels Threaten Europe's Energy Security, Says Czech PM. *The Wall Street Journal*. Retrieved from http://www.wsj.com/articles/ukraine-rebels-threaten-europe-s-energy-security-says-czech-pm-1417101950
- DTEK. (2012). *Energy in Action. Annual Report 2012*. Retrieved from http://www.dtek.com/library/file/annual-report-2012-en.pdf
- Ekolohichni Problemy Naftovydobuvnoyi Promyslovosti [Ecological Problems of Oil Producing Industry]. (n.d.). Retrieved from

- http://bukvar.su/jekologija/196045-Ekologicheskie-problemy-nefted obyvayusheiy-promyshlennosti.html
- Global Energy Statistical Yearbook 2011. (2011). Retrieved from https://yearbook.enerdata.net/2010/2010-energy-primary-production.html
- Kasich, A., Yakovenko, Y. (2013). Gazovyie Ryinki ES i Ukrainy: Sovremennoe Sostoyanie i Perspektivyi Razvitiya. [Gas Markets of EU and Ukraine: Current State and Prospects of Development]. Business Inform, 9, 8-15.
- Korysni kopalyny Ukrayiny. [Natural resources of Ukraine]. (n.d.). Retrieved from http://geoswit.ucoz.ru/index/0-157
- Makogon, Y. (2008). Vuhil'na Haluz' Ukrayiny: Problemy ta Perspektyvy Staloho Rozvytku. [Coal Industry of Ukraine: Problems and prospects of Sustainable Development]. National Institute for Strategic Studies. Retrieved from http://old.niss.gov.ua/Monitor/desember08/5.htm
- Ministry of Energetics and Coal Industry of Ukraine. (2015). *Statystychna informatsciya* [Statistical information]. Retrieved from http://mpe.kmu.gov.ua/minugol/control/uk/publish/officialcategory?ca t_id=35081
- Oblasna programa rozvytku torfyanoyi galuzi "Torf Kyyivshchyny" na 2012-2015 roky. Proekt [Regional program of peak branch development "Kyiv peak" for 2012-2015 years. Project]. (2011). Retrieved from http://nadoest.com/programa-rozvitku-torfyanoyi-galuzi--torf-kiyivshini-na-2012-2
- Ogarenko, Y. (2007). Problemy Vuhil'noyi Promyslovosti Ukrayiny ta Vykydy Parnykovykh Haziv vid Vydobutku i Spozhyvannya Vuhillya [Problems of Coal Industry of Ukraine and Emission of Greenhouse gases from Extraction and Consuming of Coal]. Kyiv: National Ecology Center of Ukraine.
- Osnovni Problemy Rozvytku Vuhil'noyi Haluzi i Rehionu Donbasu. [Main Problems of Development of Coal Industry and Donbass Region]. (2002). Kyiv: Donetsk Information Analytical Center, Center of Economic Development, Coal Consulting Center.
- Pavlenko, E. (2014). Tri stolpa reform ukrainskoy energetiki [Three pillars of reform of Ukrainian energetic]. *Zerkalo nedeli*. Retrieved from http://gazeta.zn.ua/energy_market/tri-stolpa-reform-ukrainskoy-energetiki- .html
- Pluzhnik, M., Saprykina, M. (2013). Energeticheskaya bezopasnost i ugrozyi ee obespecheniya v sovremennoy ekonomike Rossii [Energy security and threats to its provision in current economy of Russia].

- Rossiyskoe predprinimatelstvo [Russian entrepreneurship], 16(238), 41-50.
- Prognoznyye zapasy uglya v Ukraine 117,5 mlrd. tonn, razvedannyye 56,7 mlrd. tonn [Prognostic resources of coal in Ukraine are 117.5 bln tones, explored 56.7 bln tones]. (2005). *Ukrrudprom*. Retrieved from http://www.ukrrudprom.com/news/nplachkov140505.html
- Russian-Ukrainian-EU gas conflict: who stands to lose most? (2014). *NATO Review Magazine*. Retrieved from http://www.nato.int/docu/review/2014/NATO-Energy-security-running-on-empty/Ukrainian-conflict-Russia-annexation-of-Crimea/EN/index.htm
- SSIE "Geoinform Ukrainy". (n.d.). *Mineral'no-syrovynna baza Ukrayiny* [Mineral-raw materials base of Ukraine]. Retrieved from http://www.geoinf.kiev.ua/msb.htm
- Stalyj energetychnyj rozvytok. [Sustainable Energy Development]. (n.d.). Retrieved from http://rada.dolyna.info/priorytety/enerhozberezhennya/
- State Agency on Energy Efficiency and Energy Saving of Ukraine. (n.d.).

 *Potential.** Retrieved from http://saee.gov.ua/en/activity/vidnovlyuvana-enerhetyka/potentsial
- State Agency on Energy Efficiency and Energy Saving of Ukraine. (n.d.). Suchasnyy stan [Current state]. Retrieved from http://saee.gov.ua/uk/activity/vidnovlyuvana-enerhetyka/suchasny-stan
- State Agency on Energy Efficiency and Energy Saving of Ukraine. (n.d.).

 Nacionalnyj plan dij z vidnovlyuvanoyi energetyky na period do 2020 roku. [National Plan of Actions on Renewable Energy on period till 2020].

 Retrieved from http://saee.gov.ua/sites/default/files/documents/Presentation_NAPRES _Norw_OCT_3_ukr.pdf
- State Geological and Mineral Resources of Ukraine. (n.d.). *Palyvno-energetychna syrovyna [Fuel and energy raw material]*. Retrieved from http://www.geo.gov.ua/palivno-energetichna-sirovina.html
- State Statistics Service of Ukraine. (2013). *Energetychnyi balans Ukrayiny* za 2012 rik [Energy balance of Ukraine for the year 2012]. Express release, Ukraine, 2013, (№ 08/4-16/240).
- State Statistics Service of Ukraine. (2013). Fuel and Energy Resources of Ukraine. Statistical Publication, Ukraine, 2013.
- Sukov, A., Kabash, N. (2014). Energoemkost ukrainskoy ekonomiki samaya vyisokaya v Evrope [Energy intensity of Ukrainian economics is the highest in Europe]. *Capital*. http://www.capital.ua/ru/publication/19016-energoemkost-ukrainskoy-

- ekonomiki-samaya-vysokaya-v-evrope-industriya-khochet-modernizirovatsya
- Tekhnichne pereosnashchennya zhytlovo-komunal'noho hospodarstva, skorochennya pytomykh pokaznykiv vykorystannya enerhetychnykh i material'nykh resursiv, pov'yazanykh z vyrobnytstvom zhytlovo-komunal'nykh posluh [Technical re-equipment of housing and communal services, decrease of relative indicators of using energy and material resources, related to production of housing and communal services]. (n.d.). Best practices of energy saving in cities. Retrieved from http://www.misto.esco.co.ua/best_practice/art50.htm
- The energy dimensions of Russia's annexation of Crimea. (2014). *NATO Review Magazine*. Retrieved from http://www.nato.int/docu/review/2014/NATO-Energy-security-running-on-empty/Ukraine-energy-independence-gas-dependence-on-Russia/EN/index.htm
- Torf [Peak]. (n.d.). Retrieved from http://gardenclub.net.ua/articles/5
- Transatlantic energy security and the Ukraine-crisis: A blessing in disguise? (2014). *NATO Review Magazine*. Retrieved from http://www.nato.int/docu/review/2014/NATO-Energy-security-running-on-empty/Transatlantic-energy-security-Ukraine-crisis/EN/index.htm
- Ukraina neset ogromnyie ubyitki iz-za afrikanskogo uglya. [Ukraine bears great costs because of African coal]. (2015). *Coal Portal of Ukraine*. Retrieved from http://ukrcoal.com/news/ukraina-neset-ogromnye-ubytki-iz-za-afrikanskogo-uglya
- Ukraina v 2013 godu importirovala gaza na 12 mlrd doll. [Ukraine in 2013 imported gas for 12 bln doll.]. (2014). *UNIAN. Information agency*. Retrieved from http://economics.unian.net/energetics/876987-ukraina-v-2013-godu-importirovala-gaza-na-12-mlrd-doll.html
- Ukraina v 2014 godu pochti v dva raza sokratila import gaza iz Rossii i uvelichila iz ES [Ukraine in 2014 almost by two times reduced gas import from Russia and increased from EU]. (2015). *Mirror Weekly*. Retrieved from http://zn.ua/ECONOMICS/ukraina-v-2014-godu-pochti-v-dva-raza-sokratila-import-gaza-iz-rossii-i-uvelichila-iz-es-164145_.html
- Ukrayina rozpochala promyslovyi vydobutok uranu [Ukraine started industrious extraction of uranium]. (2011). *Ukrayinska Pravda. Ekonomichna Pravda*. Retrieved from http://www.epravda.com.ua/news/2011/06/30/290487/
- United Nations Scientific Committee on the Effects of Atomic Radiation. (2008). Sources and Effects of Ionizing Radiation. (E.11.IX.3)

- United Nations. (n.d.). 2012 International Year of Sustainable Energy for All. Retrieved from http://www.un.org/en/events/sustainableenergyforall/background.shtm
- V Minenergo otchitalis o postavkah uglya iz DNR i LNR. [Ministry of Energy reported on delivery of coal from DNR and LNR]. (2015). *LB.ua*. Retrieved from http://economics.lb.ua/state/2015/01/05/291322_minenergo_otchitalis_postavkah.html
- Vydobutok vugillya v Ukrayini nyni vedetsya v 160 shahtah. Infografika [Extraction of coal in Ukraine today is carried out in 160 mines. Infographics.]. (2013). *Ukrinform*. Retrieved from http://www.ukrinform.ua/ukr/news/vidobutok_vugillya_v_ukraiini_ni ni vedetsya v 160 shahtah infografika 1857135
- Website on Nuclear and Radiation Safety and Non-Proliferation. (n.d.). *Uranovydobuvna ta uranopererobna promyslovist [Uranium-mining and uranium-processing industry]*. Retrieved from http://uatom.org/posts/29
- Website on Nuclear and Radiation Safety and Non-Proliferation. (n.d.). Povodzhennya z radioaktyvnymy vidkhodamy na diyuchykh AES [Treatment of radioactive waste on working Atomic Electrical Station]. Retrieved from http://uatom.org/pages/57
- World Nuclear Association. (2014). *Chernobyl Accident 1986*. Retrieved from http://www.world-nuclear.org/info/Safety-and-Security/Safety-of-Plants/Chernobyl-Accident/
- World Nuclear Association. (2015). *Nuclear Power in Ukraine*. Retrieved from http://www.world-nuclear.org/info/Country-Profiles/Countries-T-Z/Ukraine/
- Yakusheko, L., Yakovlev Y. (n.d.). Perspektyvy Vydobutku Slantsevoho Hazu v Ukrayini: Ekolohichni Aspekty [Prospects of Extraction of Shale Gas in Ukraine: Ecological Aspects]. National Institute for Strategic Studies. Retrieved from http://www.niss.gov.ua/content/articles/files/slanets-19b15.pdf
- Zapasy uglya na ukrainskih TES umenshayutsya. [Reserves of coal on Ukrainian CHP decrease]. (2015). *Segodnia.ua*. Retrieved from http://www.segodnya.ua/economics/enews/zapasy-uglya-na-ukrainskih-tes-umenshayutsya-583469.html